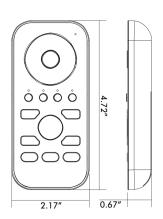


RF DUAL COLOR REMOTE

CONTROLLER SERIES





FEATURES

- Ultra sensitive touch control color touch wheel for accurate and fast color control
- Touch the color wheel to choose Kelvin
- · Control 4 different zones separately or synchronously with endless receivers in each zone
- Save 3 kelvins/scenes for each zone
- Control distance around 20-30 meters
- · Accurate and smooth color temperature and brightness adjustment for natural white, warm white and cold white

- 256 level brightness adjustment for each white to achieve millions of color temperature
- Smooth dimming without any flickering from 0.1% to 100%
- Humanized memory function to remember last Kelvin after turn off or cut off
- To work with power repeater to expand output unlimitedly
- Receivers can work with WiFi-RF converter after installing app on IOS and Android systems

SPECIFICATIONS

 Output RF Signal

869.5/916.5/434MHz Operation Frequency

 Power Supply 4.5V(3xAAA battery)

0-40°C Operating Temperature

- Waterproof IP20
- Relative humidity 8% to 80%
- Dimensions 4.72" x 2.17" x 0.67"

(L120mm x W55mm x H17mm)

*Not compatible with magnetic drivers.

ORDERING GUIDE

Model	Description
LB2819SCCT100	RF DUAL COLOR REMOTE CONTROLLER

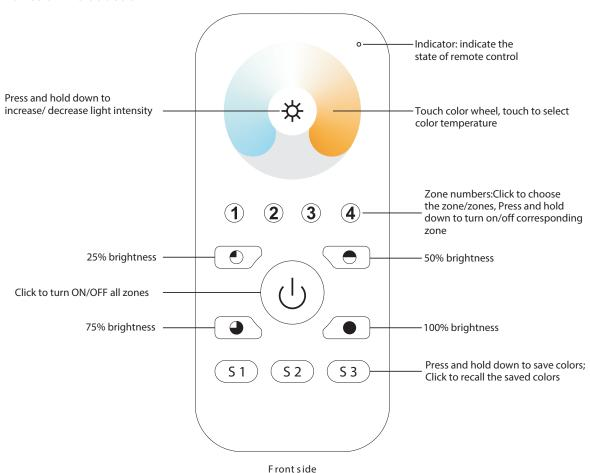


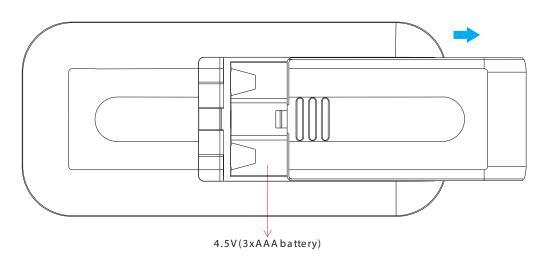


RF DUAL COLOR REMOTE

CONTROLLER SERIES

Function introduction





Bottom side




RF DUAL COLOR REMOT

CONTROLLER SERIES

Product Data

Output	R F s ignal
Operation F requency	869.5/916.5/434MHz
Power Supply	4.5V(3xAAA battery)
Operating temperature	0-40°C
R elative h umidity	8% to 80%
Dimensions	120x55x17mm

- · Control 4 zones of RF receivers separately.
- CCT color controller
- High sensitive & high stable, fast & precise color control.
- · Compatible with all universal series RF receivers
- 1 receiver can be paired by max 8 different remote controls.
- Waterproof grade: IP20



Safety & Warnings

- This device contains AAA batteries that shall be stored and disposed properly.
- DO NOT expose the device to moisture.

Operation





The receiver is paired with the remote successfully.

2. Play the remote after pairing:

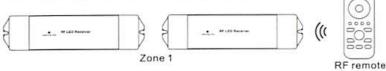
Turn on RF remote → Click the paired zone → number/numbers Touch color wheel or other buttons to do the controlling

3. How to delete the pairing:

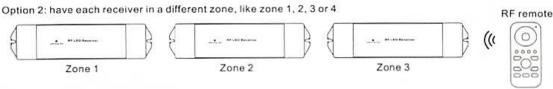
Press and hold down "Learning Key" on the receiver for over 3 seconds until connected LED lights flicker twice, which means the pairing is deleted successfully.

If you use multiple receivers, you have two choices:

Option 1: have all the receivers in the same zone, like zone 1





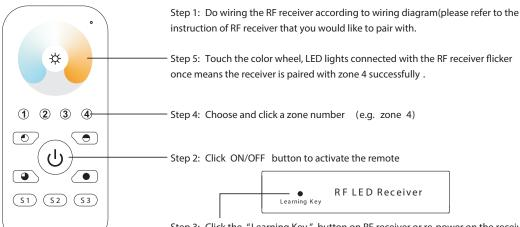




RF DUAL COLOR REMOTE

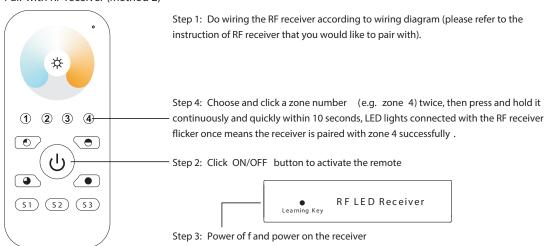
CONTROLLER SERIES

Pair with RF receiver (Method 1)

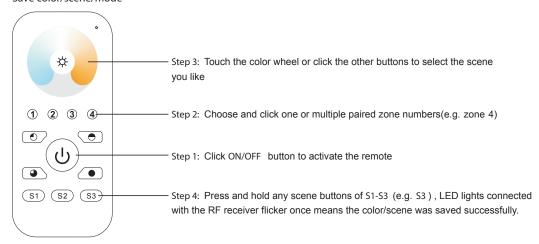


Step 3: Click the "Learning Key" button on RF receiver or re-power on the receiver three times continuously to set it into pairing status

Pair with RF receiver (Method 2)




Save color/scene/mode





RF DUAL COL

Recall the saved colors/scenes



If you use multiple receivers, you have two choices: Option 1: have all the receivers in the same zone, like zone 1



Option 2: have each receiver in a different zone, like zone 1, 2, 3 or 4

